

# Longitudinal evaluation of characteristics, treatment patterns, and general outcomes among patients using granulocyte colony stimulating factors: a Biologics and Biosimilars Collective Intelligence Consortium study

Catherine M. Lockhart, PharmD, PhD,¹ Cara L. McDermott, PharmD, PhD,¹ James Marshall,² Aaron B. Mendelsohn, PhD,² Pamala A. Pawloski, PharmD,³ Jeffrey Brown, PhD² <sup>1</sup> Biologics & Biosimilars Collective Intelligence Consortium (BBCIC); <sup>2</sup> Department of Population Medicine, Harvard Medical School and Harvard Pilgrim Health Care Institute; <sup>2</sup> HealthPartners Institute

## **INTRODUCTION**

Active and systematic post-marketing evidence generation for biologics, including biosimilars, is a critical public health

The Biologics and Biosimilars Collective Intelligence Consortium (BBCIC) is a non-profit initiative convened in 2015 under auspices of the Academy of Managed Care Pharmacy (AMCP). The BBCIC is a collaboration between product manufacturers, payers, managed care organizations, integrated delivery networks, other nonprofit organizations, patient organizations, and public representatives including a liaison from the US Food and Drug Administration (FDA). The Consortium uses a distributed research network (DRN) approach that includes medical and pharmacy claims data on up to approximately 95 million patient-lives from up to 6 Research Partners to perform ongoing analyses of biologics, including biosimilars.<sup>1,2</sup>

BBCIC leverages the FDA Sentinel System data and analytic infrastructure, including the Sentinel Common Data Model for data standardization and Sentinel-based analytic tools for distributed analyses and examining medical product risk and benefit. 3

In this analysis, the BBCIC DRN was used to study utilization of medications of interest and capture basic patient characteristics to inform BBCIC research priorities and future research projects.

In 2015, a granulocyte colony stimulating factor (G-CSF) became the first biologic product to have an FDA-approved biosimilar introduced in the US. Since then, two filgrastim and two pegfilgrastim biosimilars have been approved. G-CSFs are used for prophylaxis and treatment of febrile neutropenia in patients receiving cytotoxic chemotherapy with a high risk of neutropenia. Here we present the results of the BBCIC Monitoring Query in G-CSFs.

# **METHODS**

This retrospective, observational, descriptive study evaluated utilization patterns and patient characteristics using data from five BBCIC DRN Research Partners that contributed over 88 million patient-years of data for individuals currently covered by Commercial or Medicare-Advantage health insurance.

### **Study Population:**

- Adults who received G-CSF treatment for any indication between January 1, 2012 and March 31, 2020. Data were incomplete in 2018, with complete data available through 3/31/2018 and up to 3/31/2019 depending on current availability of Partner data
- Patients receiving chemotherapy for breast- or lungcancer treatment were included to provide a broad picture of real-world G-CSFs use patterns
- Patients were required to have medical and pharmacy coverage and be enrolled for a minimum 183 days before an exposure
- An enrollment gap of 45 days was permitted

#### Medications Included:

- filgrastim (Neupogen®)
- filgrastim-sndz (Zarxio<sup>®</sup>)
- tbo-filgrastim (Granix®)
- pegfilgrastim (Neulasta®)
- pegfilgrastim-jmdb (Fulphila®)

**Note:** The biosimilars filgrastim-aafi (Nivestym®), and pegfilgrastim-cbqv (Udenyca®) were approved too recently to appear in these results but will be captured in future queries.

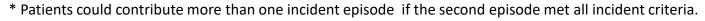
Data were analyzed for incident (new) users of in this analysis, defined as no G-CSF dispensing in the 183 days before the index episode. Due to this relatively short lookback period, the same patient could contribute more than one episode as long as the second dispensing was >183 days since the last exposure. Clinical characteristics were assessed in the 183 days before index exposure.

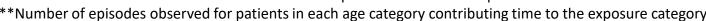
# **RESULTS**

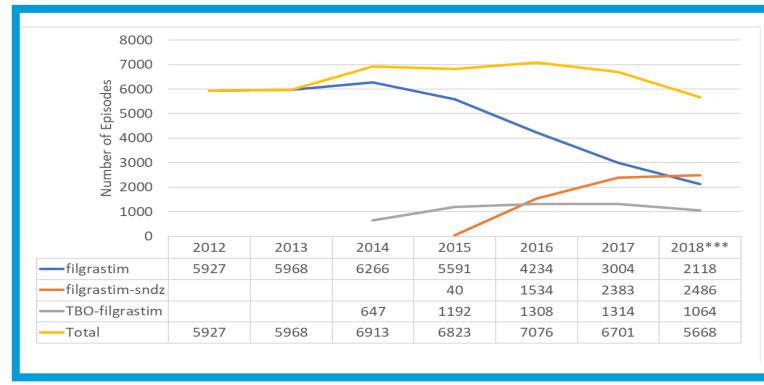
Over 38 million eligible health plan members representing over 88 million person-years of data were evaluated; 31,023 filgrastim, 5,325 tbo-filgrastim, 6,305 filgrastim-sndz, 82,671 pegfilgrastim, and 192 pegfilgrastim-jmdb incident users were identified. Patients were similar across groups in age and sex (Table 1). This analysis focused primarily on filgrastim products as pegfilgrastim-jmdb utilization was still low in available 2018 data

**Table 1. Episode and Patient Characteristics** 

| G-CSF Exposure Episodes |             |                 |                |               |                    |  |  |  |  |
|-------------------------|-------------|-----------------|----------------|---------------|--------------------|--|--|--|--|
|                         | filgrastim  | filgrastim-sndz | tbo-filgrastim | pegfilgrastim | pegfilgrastim-jmdb |  |  |  |  |
| No. patients*           | 31,023      | 6,305           | 5,325          | 82,671        | 192                |  |  |  |  |
| G-CSF episodes*, n      | 33,118      | 6,525           | 5,561          | 87,180        | 192                |  |  |  |  |
| Patient Characteristics |             |                 |                |               |                    |  |  |  |  |
| Mean age, yr (SD)       | 59.8 (13.6) | 59.8 (13.2)     | 60.5 (13.1)    | 59.6 (12.8)   | 62.7 (11.7)        |  |  |  |  |
| Female, %               | 58.2        | 61.1            | 58.5           | 67.4          | 62.0               |  |  |  |  |
| Age groups**, %         |             |                 |                |               |                    |  |  |  |  |
| 18-49 years             | 20.4        | 21.6            | 18.4           | 21.3          | 14.6               |  |  |  |  |
| 50-64 years             | 44.5        | 44.0            | 45.4           | 45.3          | 41.7               |  |  |  |  |
| 65-79 years             | 29.3        | 29.1            | 30.7           | 28.5          | 37.5               |  |  |  |  |
| 80+ years               | 5.8         | 5.4             | 5.5            | 4.9           | 6.3                |  |  |  |  |







Of incident filgrastim-sndz users, 9.5% had a recorded history of filgrastim use and 17.1% had a history of pegfilgrastim use. Of filgrastim users, 1.0% had prior use of filgrastim-sndz, and 20.4% had prior use of pegfilgrastim. 6.8% of current pegfilgrastim users had a history of filgrastim use, and 1.1% had a history of filgrastim-sndz use. (Table 2). This suggests some switching between products occurred. Clinical characteristics of patients evaluated during 183 days prior to the index exposure, by product, are shown in Table 3.

> \*\*\* 2018 data incomplete due to differing Research data update cycles

# PERCENT INCIDENT UTILIZATION BY FILGRASTIM PRODUCT ■ filgrastim ■ filgrastim-sndz ■ TBO-filgrastim

Figure 2. Comparison of Utilization Across All Filgrastim Products by Incident Exposure

\*\*\* 2018 data incomplete due to differing Partner data update cycles

pegfilgrastim product remained constant over time at approximately 34% (Figure 3). Table 2. Number of Patients with Prior Exposure to a Different G-CSF Product Current Treatment, n (%) filgrastim-sndz tbo-filgrastim pegfilgrastim pegfilgrastim-jmdb filgrastim 620 (9.5) <10 (NC) 322 (1.0) filgrastim-sndz 0(0.0)434 (1.3) tbo-filgrastim 242 (3.7)

1,117 (17.1)

Figure 3. Percent Incident Utilization Across All G-CSF

PERCENT INCIDENT UTILIZATION FOR PEGFILGRASTIM VS. ANY

FILGRASTIM PRODUCT

any filgrastim
any pegfilgrastim

The proportion of patients treated with any filgrastim product compared to any

The proportion of patients treated with filgrastim products has varied over time, with declining relative utilization of filgrastim and increasing utilization of filgrastim-sndz (Figure 2). Utilization of TBO-filgrastim has remained constant since 2015.

### Table 3 Clinical Characteristics of Patients Receiving G-CSE Treatment

| 220 (4.0)    | 944 (1.1) | <10 (NC)  |
|--------------|-----------|-----------|
| 0 (0.0)      | 813 (0.9) | <10 (NC)  |
| 1,025 (18.4) | 0 (0.0)   | 75 (39.1) |
| <10 (NC)     | 10 (0.0)  | 0 (0.0)   |

NC = Not calculated due to small counts

6,765 (20.4)

| Table 3. Clinical Characteristics of Patients Receiving G-CSF Treatment |               |                 |                |               |                   |  |  |  |
|---|---------------|-----------------|----------------|---------------|-------------------|--|--|--|
| Clinical Characteristics by Exposure Episode*, n (%)                    |               |                 |                |               |                   |  |  |  |
|   | filgrastim    | filgrastim-sndz | tbo-filgrastim | pegfilgrastim | pegfilgrastim-jmd |  |  |  |
| CCI**, mean (SD)  | 5.4 (3.3)     | 6.0 (3.5)       | 6.1 (3.5)      | 5.3 (3.3)     | 6.3 (3.4)         |  |  |  |
| Breast Cancer   | 7,038 (21.3)  | 1,669 (25.6)    | 1,153 (20.7)   | 33,777 (38.7) | 60 (31.3)         |  |  |  |
| Lung Cancer   | 4,343 (13.1)  | 692 (10.6)      | 769 (13.8)     | 14,001 (16.1) | 34 (17.7)         |  |  |  |
| Breast Chemo – GCSF Prophylaxis   | 4,052 (12.2)  | 891 (13.7)      | 740 (13.3)     | 46,243 (53.0) | 92 (47.9)         |  |  |  |
| Lung Chemo – GCSF Prophylaxis   | 88 (0.3)      | 18 (0.3)        | 26 (0.5)       | 297 (0.3)     | 0 (0.0)           |  |  |  |
| Breast Chemo – GCSF Treatment   | 6,608 (20.0)  | 1,374 (21.1)    | 1,168 (21.0)   | 6,962 (8.0)   | 20 (10.4)         |  |  |  |
| Lung Chemo – GCSF Treatment   | 134 (0.4)     | 26 (0.4)        | 33 (0.6)       | 377 (0.4)     | <10 (NC)          |  |  |  |
| Other Chemotherapy  | 21,613 (65.3) | 4,248 (65.1)    | 3,673 (66.0)   | 60,521 (69.4) | 162 (84.4)        |  |  |  |
| Cancer radiation  | 5,845 (17.6)  | 1,115 (17.1)    | 1,051 (18.9)   | 11,500 (13.2) | 22 (11.5)         |  |  |  |
| Neutropenia   | 11,368 (34.3) | 2,513 (38.5)    | 2,397 (43.1)   | 18,937 (21.7) | 75 (39.1)         |  |  |  |
| Anaphylaxis   | 3,515 (10.6)  | 1,656 (25.4)    | 1,204 (21.7)   | 8,100 (9.3)   | 34 (17.7)         |  |  |  |
| Anemia  | 17,295 (52.2) | 3,319 (50.9)    | 3,106 (55.9)   | 29,110 (33.4) | 87 (45.3)         |  |  |  |
| Bone pain   | 6,642 (20.1)  | 1,401 (21.5)    | 1,179 (21.2)   | 14,340 (16.4) | 34 (17.7)         |  |  |  |
| Hyperleukocytosis   | 3,223 (9.7)   | 676 (10.4)      | 560 (10.1)     | 6,032 (6.9)   | 24 (12.5)         |  |  |  |
| Antibiotics   | 19,727 (59.6) | 3,724 (57.1)    | 3,271 (58.8)   | 46,280 (53.1) | 99 (51.6)         |  |  |  |

NC = Not calculated due to small counts

\* Counts based on the number of episodes in which a characteristic of interest was observed in the 183-day lookback period prior to the index date \*\* CCI = Charlson/Elixhauser Combined Comorbidity Index calculated based on comorbidities observed in the 183 days prior to the index date

Figure 1. Longitudinal Utilization Trends Across Filgrastim Products by Incident Exposure

Total use of all filgrastim products remained consistent at about 6,900 users annually (Figure 1); however, use of filgrastim decreased in 2017 in favor of increased use of filgrastim-sndz and tbo-filgrastim. Utilization of filgrastim decreased while utilization of tbo-filgrastim and filgrastim-sndz increased from 2014 to 2017 (Figure 1, Figure 2).

### **ACKNOWLEDGEMENTS**

This study was funded by the Biologics and Biosimilars Collective Intelligence Consortium. Special thanks to the BBCIC Research Partners: Aetna/Healthagen, Anthem/HealthCore, Harvard Pilgrim Health Care, HealthPartners, Kaiser Permanente of Washington

### **REFERENCES**

<sup>2</sup> AMCP Task Force on Biosimilar Collective Intelligence Systems, Baldziki M, Brown J, et al. Utilizing data consortia to monitor safety and effectiveness of biosimilars and their innovator products. *Journal of* managed care & specialty pharmacy. Jan 2015;21(1):23-34. doi: 10.18553/jmcp.2015.21.1.23 Mendelsohn A, Barr C, Brown J, et al. Development and Management of a Distributed Research Network for Evaluating Real-World Outcomes for Biologics and their Biosimilars poster presentation, NEXUS 2018

### CONCLUSIONS

- New users of biosimilars continues to increase over time while the overall number of new users remained flat
- Switching to a biosimilar from the reference product was observed in some patients, though the reason for switching is not available.
- This analysis suggests sufficient utilization of biosimilar GCSFs to conduct a comparative safety and effectiveness study using the BBCIC DRN.